



Water Pump Compact

Manufacturers Information | PN1226



Material Specifications

PumpStainless SteelHandleCast AluminiumReservoirStainless Steel

Pump Pick Up PVC

Fixing Stainless Steel **Bearings** Bronze

Equipment Specifications

Free Height of Fall Not required
Fall Zone Size Not required

Activity Space Recomm. Allow 1m around equipment

Highest Point Handle 930mm

Other Required Information

Can be connected to mains water or gravity fed from a water tank provided there is sufficient pressure.

Connection point is to the reservoir to a 15mm threaded plumbing fitting.

Spare Parts Available to order **Heaviest Part** 21 - 40kg Two Person Lift

Standards

AS 4685 2021 Series

Applications

Environment

Age Group 3 years +

Supervision Level Young children should be supervised and

inappropriate activities discouraged

Playspaces Public parks, schools, early childhood

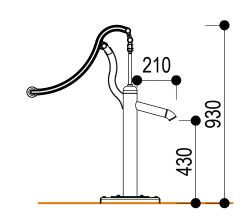
centres commercial play areas Shade preferred for user comfort

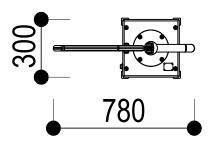
and protection. Salt air environments may

reduce life of steel.

Vandalism Resistance Low susceptibility

Product Dimensions









Water Pump Compact

Manufacturers Information | PN1226

Installation

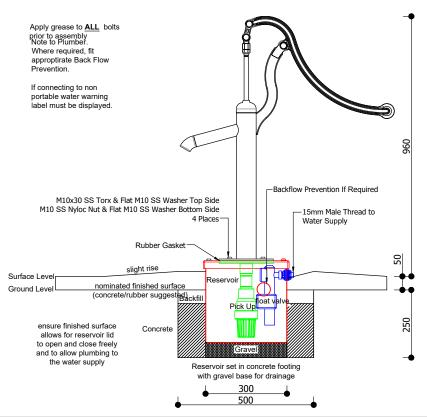
Footing quantities and depths

From ground level

Item	Qty	Hole Diameter	Hole Depth
Pump	1	500mm	250mm

Note:

This product is designed for 50mm softfall. Check the proposed on site softfall depth. If it is not 50mm please adjust depths of post holes accordingly, to achieve correct overall subsurface depth. This will maintain correct height of equipment above undersurface level.



Inspection Notes

All inspections and maintenance to be carried out by competent people with the appropriate knowledge, experience and authority.

Inspection Frequencies

These are a guide only - local risk factors such as heavy usage, nearness to coast, and vandalism patterns need to be taken into account.

Routine Visual Inspection - Daily

Check for breakages, loose fittings and debris. Where safety issues are identified, quarantine until repaired.

Operational Inspection - Quarterly

RVI plus:-Check for wear in moving parts e.g. bearings, chains and links. Check security of fixings.

Comprehensive Inspection - Annually

OI plus :-Check for s

Check for structural rigidity and degradation e.g. corrosion, decay etc. Where possible, remove undersurfacing to examine condition of supports and footings.

Maintenance

In areas of high exposure to sun, wind and rain more frequent treatments may be necessary.

Note: Ensure all replacement parts conform with manufacturers original specifications $% \left(1\right) =\left(1\right) \left(1\right) \left($

Note: In heavy use environment, more frequent inspection regime recommended

Note: Quarantine equipment during installation, inspection & maintenance