



# **Balance Log Elevated 2000**

Manufacturers Information | PN1186



# **Material Specifications**

LogsIronbark TimberFixingsStainless Steel

# **Equipment Specifications**

Free Height of Fall N/A Fall Zone Size N/A

**Activity Space Recomm.** 5000mm x 3250mm

**Highest Point** 300mm

# **Other Required Information**

Spare Parts Available to order

**Treatments** Oiled Cabots Aquadeck Natural or similar

**Largest Part** Log beam

**Heaviest Part** Log beam 41kg + Machinery Assistance

#### **Standards**

# **AS 4685 2021 Series**

#### **Applications**

Age Group 3 years +

**Supervision Level** Young children should be supervised and

inappropriate activities discouraged

**Playspaces** Public parks, schools, early childhood

centres commercial play areas

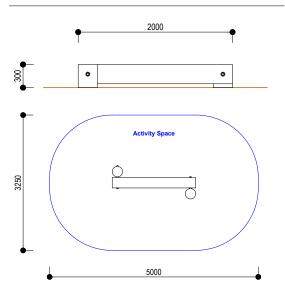
**Environment** Shade preferred for user comfort

and protection.

Vandalism Resistance Low susceptibility

Please note





Our Natura Play Elements ranges are made as original pieces, not mass-produced. The character of each piece will be affected by the individual timber available at the time of production. The above image should be used as a guide only.

Whilst care is taken to select the best materials, timber is a natural material that is expected to seasonally expand and contract over time and when subjected to temperature extremes. We use Ironbark and Cypress timber in our designs, Cypress timber in particular is prone to fine checking and knots are very common. Accordingly, timbers supplied may have checks and knots that are not structurally compromising.



Balance Log Elevated 2000

Manufacturers Information | PN1186

Update 01/03/2023

#### Installation

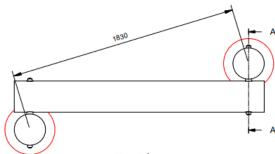
#### Footing quantities and depths

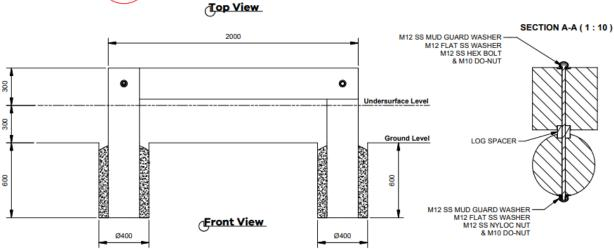
From ground level

Item	Qty	Hole Diameter	Hole Depth
Posts	2	400mm	600mm

#### Note:

This product is designed for 300mm softfall. Check the proposed on site softfall depth. If it is not 300mm please adjust depths of post holes accordingly, to achieve corect overall subsurface depth. This will maintain correct height of equipment above undersurface level.





# **Inspection Notes**

All inspections and maintenance to be carried out by competent people with the appropriate knowledge, experience and authority.

#### **Inspection Frequencies**

These are a guide only - local risk factors such as heavy usage, nearness to coast, and vandalism patterns need to be taken into

# **Routine Visual Inspection - Daily**

Check for breakages, loose fittings and debris. Where safety issues are identified, quarantine until repaired.

## **Operational Inspection - Quarterly**

RVI plus:-Check security fixings.

## **Comprehensive Inspection - Annually**

OI plus :-

Check for structural rigidity and degradation e.g. corrosion, decay etc. Where possible, remove undersurfacing to examine condition of supports and footings.

#### **Maintenance - Annual**

Regular inspection for signs of insect or fungal attack and, where evident, cleaning and treating as appropriate. Apply 2 coats of water-based decking oil every 6 months

Cracks will open and close with the weather, particularly dry heat or prolonged wet. Where significant (i.e. >5mm) they can usually be caulked with an exterior grade silicon (available in colours to suit). Where splinters form, they can be removed and sanded smooth before re-coating.

In areas of high exposure to sun, wind and rain more frequent treatments may be necessary.

Note: Ensure all replacement parts conform with manufacturers original specifications

Note: In heavy use environment, more frequent inspection regime recommended

Note: Quarantine equipment during installation, inspection & maintenance